

AH-DZ10DP...type Direct Operated Sequence Valve

AH-DZ10DP...40S...type

Size 10

Max. Working Pressure: 210 bar

Max. Flow: 80 L/min



Contents

Function and configuration	02
Symbols	02
Specification	03
Technical data	03
Characteristic curves	03
Unit dimensions	04

Features

- Direct-acting structure
- Mounting face meeting requirements for DIN24340 A and ISO4401
- 4 pressure ranges
- 2 adjustment forms Knob
 - · Knob
- · Adjusting screw with protective cover
- Connector with pressure gauge
- Selectable one-way valve

Function and configuration

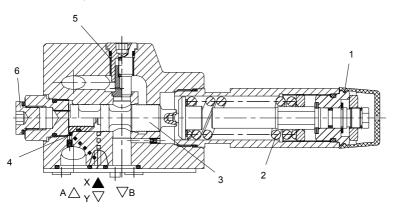
AH-DZ10DP type valve is a direct operated pressure sequence valve. It is used for the pressure-dependent sequencing of a second system. the sequencing pressure is set by the adjusting elements (1).

Compression spring (2) holds valve element (3) in initial position and the valve is closed. Pressure of Port A enters the valve element end through control route (4), of which the produced force acting on the valve element (3) on the opposite side of spring (2).

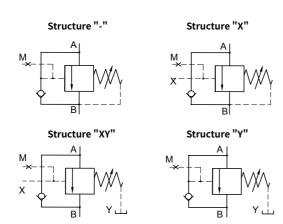
When the pressure reaches the set valve of spring (2), valve element (3) is pushed to connect port A and B; systems connected with oil port B is connected in sequence while the pressure of port A will not drop; control signal is acquired from port A via control route (4) or acquired from the outside via port X.

According to the valve purpose, leaked oil can return from the outside of port Y or the inside of port B.

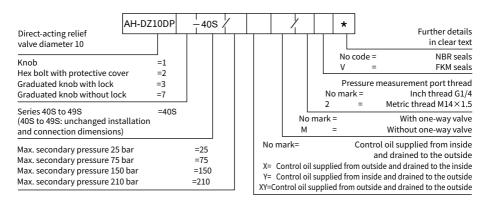
Type: AH-DR10DP1-40S/...Y



Symbols



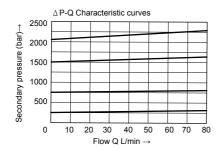
Specification

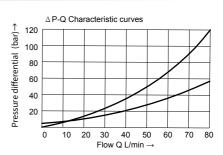


Technical data

Fluid			Mineral oil suitable for NBR and FKM seal	
			Phosphate ester for FKM seal	
Fluid temperature range °C		°C	-30 to +80 (NBR seal)	
		C	-20 to +80 (FKM seal)	
Viscosity range mm ² /S		mm²/S	10 to 800	
Degree of contamination			Maximum permissible degree of fluid contamination: Class 9. NAS 1638 or 20/18/15, ISO4406	
Max operation pressure	oil port P, A, B(X)	bar	210	
	Oil port T(Y)	bar	160	
Max sequence pressure set (adjustable) with port B bar		bar	25; 75; 150; 210	
Max flow L/min		L/min	80	
Weight kg		kg	About 3	

Characteristic curves (Measured at t=40°C ±5°C, using HLP46)





ΔP-Q- characteristic curve, flowing via one-way valve B to A.

ΔP-Q characteristic curve, A to B

9. Positioning pin

mounting surface

